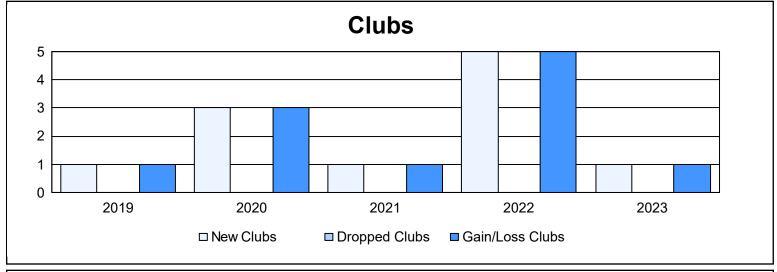
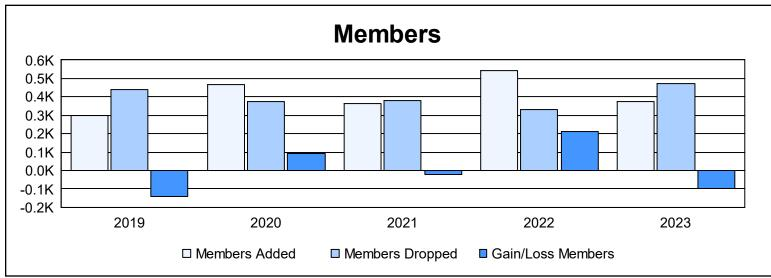
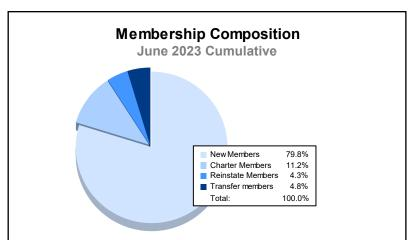
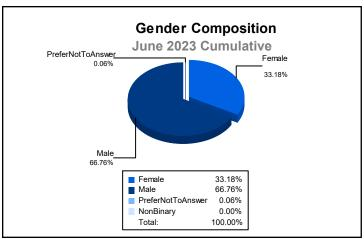
District 300E 2 As of June 2023 Cumulative

Year	New Clubs	Dropped Clubs	Gain/ Loss Clubs	New Members	Charter Members	Reinstate Members	Transfer Members	Total Member Added	Total Members Dropped	Gain/ Loss Members
2018-2019	1	0	1	227	37	18	17	299	441	-142
2019-2020	3	0	3	323	102	31	13	469	376	93
2020-2021	1	0	1	290	41	19	11	361	382	-21
2021-2022	5	0	5	307	186	28	21	542	329	213
2022-2023	1	0	1	300	42	16	18	376	473	-97
Average	2	0	2	289	82	22	16	409	400	9









MBR0065 Page 2 of 2 5/10/2024 0:29:26PM